Important Dates for USRA Students

Tuesday, July 31

 Advisors email Joy Yard the title and authors of your poster, and the times between 11 am – 2 pm that you will be present at the poster session on Thursday, September 6

Wednesday, August 15

• Advisors email Joy Yard the abstract of your poster

Wednesday, August 15

 Advisors email the CSU library the electronic version (i.e. pdf) of your poster

Thursday, September 6

 Undergraduate Research Poster Session, 11 am – 2 pm, in the Student Center (1st floor)

Undergraduate Student RESEARCH

00

a

https://www.csuohio.edu/student-research/2017undergraduate-summer-research-award-recipients





STUDENT RESEARCH

Undergraduate Research

» Funding Programs

Undergraduate Research Award Program

Undergraduate Summer Research Award Program

» Guidelines

2017 Award Recipients

- » 2018 USRA Recipients
- » Research Journals
- » Research Links
- » University Honors Program
- » Undergraduate Research at CSU (Video)
- » University Scholars Program

Graduate Research

» Funding Programs

Student Research 2017 UNDERGRADUATE SUMMER RESEARCH AWARD RECIPIENTS

Award Recipients

Seventy CSU undergraduate students will have the opportunity to work on research projects with faculty mentors during Summer 2017. Forty-one proposals were funded across four colleges for a total of \$288,000.

- 2017 Undergraduate Summer Research Awards
- 2017 Undergraduate Summer Research Abstracts

Seminars

- Orientation and Expectations
- Graduate School: Why, What, & How?





Events

STUDENT RESEARCH QUICK LINKS

- Office of Research
- · Sponsored Programs
- Technology Transfer
- · Centers and Institutes

STUDENT RESEARCH ON TWITTER

4 days 1 hour ago. RT @CSUVPResearch: Every week, @CSUResearch highlights funding opportunities that are of interest to CSU researchers. Here are the opportu...

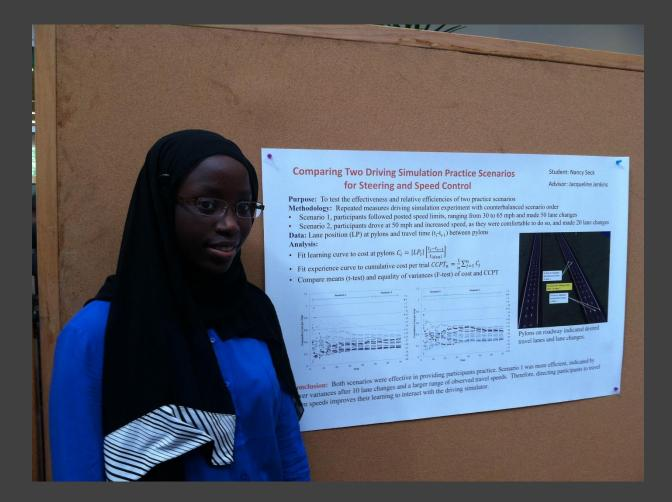
4 days 2 hours ago.

Congrats to Andrew Thomas (@CSU_Urban) on his \$30,000 grant from Team NEO (@ClevelandPlus) to work on a vareity of... t.co/dCifxGIRCk

Posters

- Software
 - PowerPoint, Adobe Illustrator, InDesign, Canvas, Publish-It, Corel Draw, LaTeX, etc.
 - Library requires pdf file for plotting
- Size
 - Typically 3 feet \times 4 feet, or 3 feet \times 2 feet
 - Landscape orientation
 - Library plotter has 42" width

36" x 24" Poster



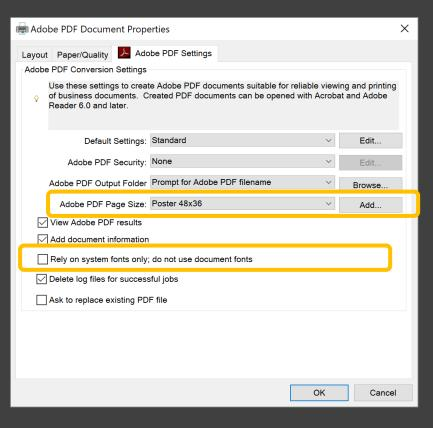
PowerPoint

To set poster size

Design \rightarrow Slide Size \rightarrow Custom

To set paper size

File \rightarrow Print \rightarrow Printer (Adobe PDF) \rightarrow Printer Properties \rightarrow



• Which elements to include?

Title, authors, abstract, introduction, objective, apparatus, testing method, analysis, results, conclusion, discussion, tables and figures with captions, references, acknowledgements

High resolution graphics

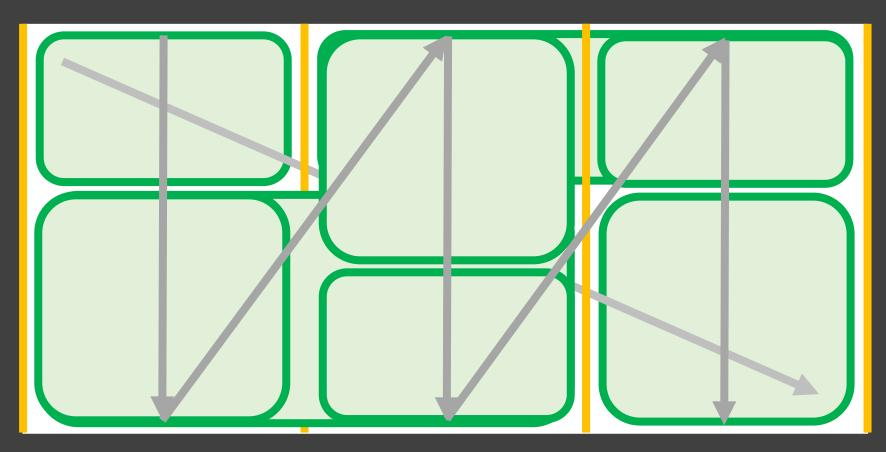
Capture people with a short, compelling title Highlight key points Audience should be able to follow the poster on their own

• How much space for each element?

84 to 96 pt Title 30-56 pt Authors 30-48 pt Headings (San serif font) 24-32 pt text (Serif font)

18-24 pt text for references, acknowledgements, captions

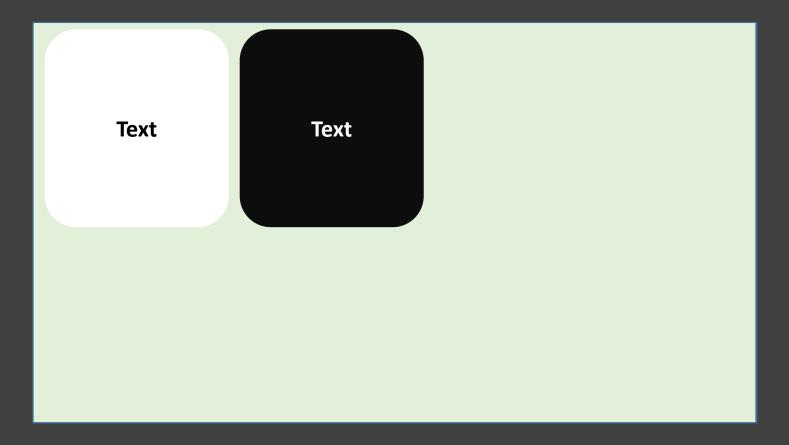
What arrangement of the elements?



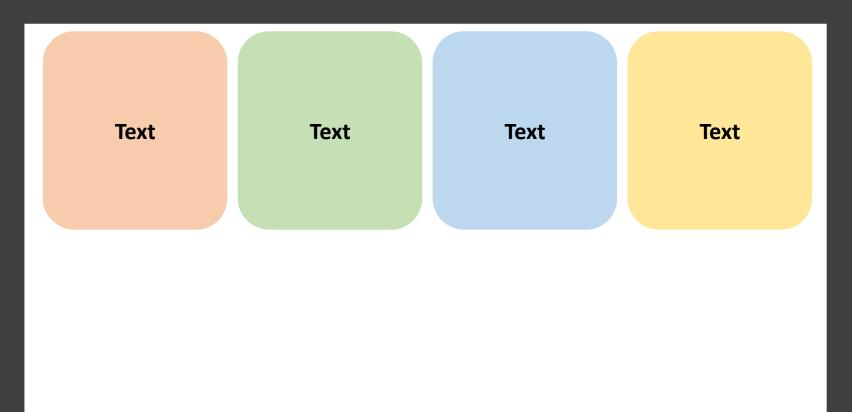
Arrangement considerations

- Guide the reader
 - Encourage left to right progression
 - Consider arrows or numbering
- Balance columns and/or blocks
- Keep blocks aligned
- Keep text inside blocks and/or columns aligned
- Keep consistent buffer inside blocks and/or columns

• What color palette?



• What color palette?



- <u>CSU color palette</u>
- <u>CSU seals</u>
- <u>CSU logos</u>

Presenting Your Poster

- Prepare a spiel
 - In 2 or 3 sentences, tell me about your research.
- Prepare a couple questions that can be used to engage the audience
- Dress the part
- Meet your neighbors
- Clear the poster area
- Remain attentive