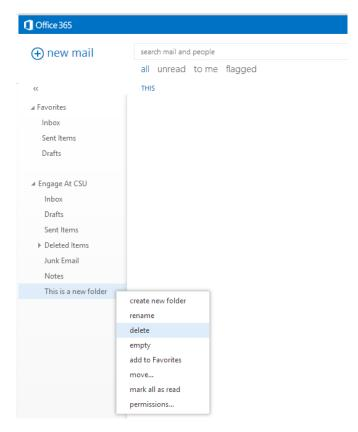
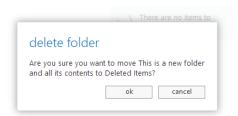
Delete a folder

1) Right click on the folder to be delete; select "Delete"

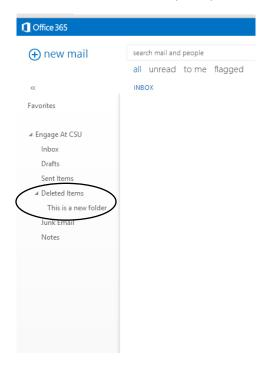


2) A pop-up will display warning that when a folder is deleted, so are all of the contents. Select "OK" to delete; "Cancel" to stop the process.



REVISED DATE: 7/17/2017 PAGE 1 OF 2

3) Once the folder is deleted, it will appear in the "Deleted Items". Once the deleted items are emptied, then the folder and the contents are completely removed from the mailbox.



REVISED DATE: 7/17/2017 PAGE 2 OF 2